

Daily Derivatives & Market Report

CONTENTS					
Page No.	Particulars				
2	Market Summary				
3	Nifty Futures – Derivatives Snap				
4	Bank Nifty Futures – Derivatives Snap				
5	Activity in Nifty Options				
6	What do Nifty Technical suggest				
7	Derivative Analysis				
8	Disclaimer				

Index Trend Analysis

Pivot(Daily)	Close	S2	S 1	Pivot	R1	R2	Daily	Weekly	Monthly
Nifty	9965	9913	9939	9975	10001	10037	Sell	Buy	Buy
Sensex	32228	32089	32159	32266	32336	32444	Sell	Buy	Buy
Nifty Futures	9974	9929	9951	9973	9995	10017	Buy	Buy	Buy
Bank Nifty	24521	24357	24439	24532	24614	24706	Buy	Buy	Buy
CNX IT	10810	10703	10757	10792	10846	10881	Buy	Buy	Buy



Market Summary

Domestic Indices	Close	Points	% Chg
SENSEX	32228.3	-17.6	-0.05
NIFTY	9964.55	-1.85	-0.02
MIDCAP	15312.6	86.19	0.57
SMLCAP	16054.3	18.49	0.12
BSEFMC	10165.4	-33.43	-0.33
AUTO	24332.7	-99.62	-0.41
POWER	2288.7	-4.76	-0.21
REALTY	2170.5	14.05	0.65
BSE IT	10457.8	27.75	0.27
BANKEX	27757.0	122.4	0.44
OILGAS	14049.0	-15.13	-0.11
METAL	12290.5	173.3	1.43

Currency Futures	Close	Pre. Pts	% Chg
27-July-17 EUR-INR	75.09	74.95	0.15
27-July-17 USD-INR	64.41	64.37	0.07
27-July-17 GBP-INR	84.01	83.91	0.12
27-July-17 JPY-INR	57.79	58.10	-0.55

Advance/ Decline	Adv	Dec	Un Ch.
NSE	743	949	80
BSE	1200	1492	150

FII/DII Capital Mkt*	Buy	Sell	Net
FII	5604	5333	271
DII	3501	3711	(210)

*NOTE: - FII AND DII data figure is provisional

Market Commentary

Indian equity benchmarks ended the volatile day of trade with modest cut on Tuesday, as traders opted to remain on sidelines ahead of Fed's two-day meeting starting later in the day to discuss its monetary stance. It turned out to be a historic day of trade for Nifty where it breached the 10,000 mark for the first time in opening trade but soon slipped below the landmark, making the affair a touch-and-go one, as traders opted to book profit at higher level. Sensex too hit another record high of 32,374.30 in initial trade before closing lower by 18 points. However, losses remained capped with commerce and industry minister Nirmala Sitharaman's statement that Foreign Direct Investment (FDI) inflows into the country increased 23 percent in the first two months of the current fiscal from a year ago. The minister said the government has put in place an investor-friendly policy for FDI and except for a small negative list most sectors are open for 100 percent FDI.

On the global front, European markets were trading in green in early deals, as investors monitored earnings and awaited the start of a two-day policy meeting of the Federal Reserve. Asian markets closed mixed. China's economy is likely to grow at an annual rate of around 6.7 percent in the second half of 2017, slowing slightly from the first half of the year, the State Information Center (SIC) said.

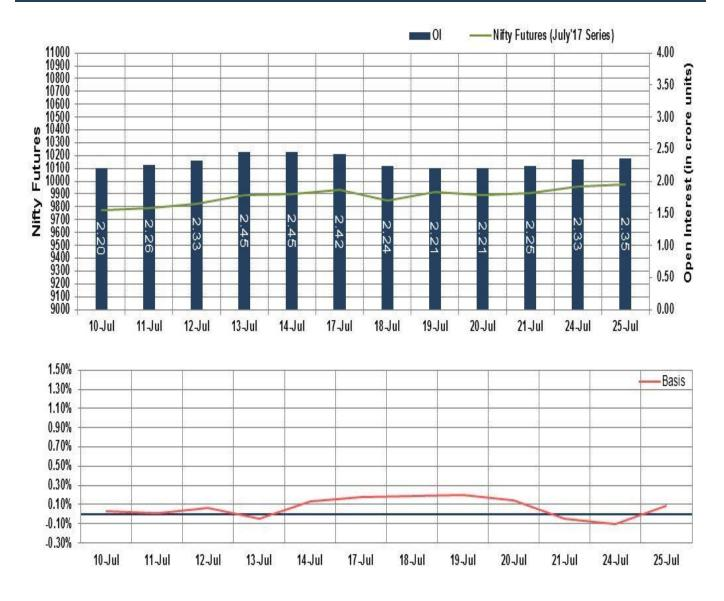
Market Turnover & FII Derivative Data

Market TO	Current	Previous	Net%
BSE CASH	4090	3737	9
NSE CASH	25651	26875	(5)
NSE FO	527501	548766	(4)

FII Derivatives	Buy	Sell	Net
Ind. Futures	3314	4312	(998)
Ind. Options	37552	37032	520
Stk. Futures	18701	18419	282
Stk. Options	6447	6534	(86)

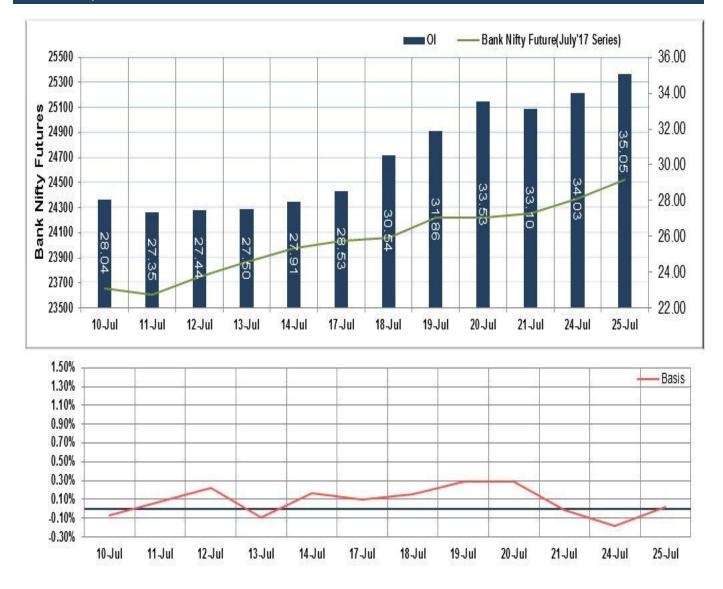


Nifty Futures



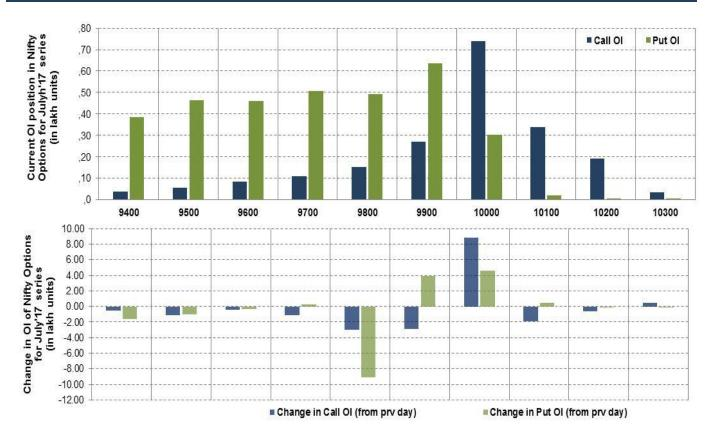


Bank Nifty Futures





Nifty Options



Note – Change in OI of Nifty Options refers to change from previous trading day Source-NSE, SIHL Derivatives Research (Institutional Equities)

- → Among Nifty calls 10,000 SP from the July month expiry was the most active call with an addition of 0.89 million in open interest.
- → Among Nifty puts, 9,800 SP from the July month expiry was the most active put with an addition of 0.39 million open interests.
- → The maximum OI outstanding for Calls was at 10,000 SP (7.38mn) and that for Puts was at 9,800 SP (6.37mn).



Nifty Technical & Indices Levels



Nifty Cash prices have settled at 9964.55 up by 0.02% from its previous close. On the upper side it has resistance of 10000 and 10050 levels, while lower side it has support of 9900 and 9850 levels. Intraday traders should be cautious and take position accordingly.



Fresh Longs↑Open Interest↑Pr							
Script	Prev. OI	Cur. OI	% Chg. Ol	LTP	Price % Chg		
-	-	-	-	-	-		
-	-	-	-	-	-		
-	-	-	-	-	-		
-	-	-	-	-	-		
Short-Covering + Open Interest*	Price						
Script	Prev. Ol	Cur. OI	% Chg. Ol	LTP	Price % Chg		
KAJARIACER	442,400	286,400	-35.26	655.40	0.30		
HINDPETRO	21,410,550	13,587,530	-36.54	373.40	0.97		
KSCL	3696000	2323500	-37.13	657.45	0.84		
TCS	4539000	2848500	-37.24	2578.05	1.70		
Fresh Shorts ↑ Open Interest ↓ P	Fresh Shorts ↑ Open Interest ↓ Price						
Script	Prev. OI	Cur. OI	% Chg. Ol	LTP	Price % Chg		
-	-	-	-	-	-		
-	-	-	-	-	-		
-	-	-	-	-	-		
-	-	-	-	-	-		
Long Unwinding + Open Interest	↓ Price						
Script	Prev. Ol	Cur. OI	% Chg. Ol	LTP	Price % Chg		
HCLTECH	5,576,200	3,836,700	-31.20	896.45	-0.77		
IOC	20,221,500	13,734,000	-32.08	375.20	-0.69		
SUNPHARMA	24,584,000	16,678,400	-32.16	566.70	-0.86		
NESTLEIND	79,100	52,700	-33.38	6836.50	-0.31		



Disclaimer:

The Information provided by SMS or in newsletter or in any document has been prepared by Shah Investor's Home Ltd (SIHL). The Information provided by SMS or in newsletter does not constitute an offer or solicitation for the purchase or sale of any financial instrument or as an official confirmation of any transaction. The information contained herein is from publicly available data or other sources believed to be reliable, but we do not represent that it is accurate or complete and it should not be relied on as such. SIHL or any of its affiliates/ group companies shall not be in any way responsible for any loss or damage that may arise to any person from any inadvertent error in the information contained in this report or SMS. This Information provided by SMS, reports or in newsletter is provided for assistance only and is not intended to be and must not alone be taken as the basis for an investment decision. The user assumes the entire risk of any use made of this information. Each recipient of this Information provided by SMS, report or in newsletter should make such investigation as it deems necessary to arrive at an independent evaluation of an investment in the securities of companies referred to in this information provided by SMS, report or in newsletter should make such investigation as it deems necessary to arrive at an independent evaluation of an involved), and should consult his own advisors to determine the merits and risks of such investment. The investment discussed or views expressed may not be suitable for all investors. This information is strictly confidential and is being furnished to you solely for your information.

The information should not be reproduced or redistributed or passed on directly or indirectly in any form to any other person or published, copied, in whole or in part, for any purpose. The information provided by report or SMS is not directed or intended for distribution to, or use by, any person or entity who is a citizen or resident of or located in any locality, state, country or other jurisdiction, where such distribution, publication, availability or use would be contrary to law, regulation or which would subject SIHL and affiliates/ group companies to any registration or licensing requirements within such jurisdiction. The distribution provided by SMS or in newsletter in certain jurisdictions may be restricted by law, and persons in whose possession this Information provided by SMS, report or in newsletter is as of the date of the issue date of report or the date on which SMS provided and there can be no assurance that future results or events will be consistent with this information. This information is subject to change without any prior notice. SIHL reserves the right to make modifications and alterations to this statement as may be required from time to time. However, SIHL is under no obligation to update or keep the information current.

Nevertheless, SIHL is committed to providing independent and transparent recommendation to its client and would be happy to provide any information in response to specific client queries. Neither SIHL nor any of its affiliates, group companies, directors, employees, agents or representatives shall be liable for any damages whether direct, indirect, special or consequential including lost revenue or lost profits that may arise from or in connection with the use of the information. Past performance is not necessarily a guide to future performance. The disclosures of interest statements incorporated in the Information provided by SMS, report or in newsletter are provided solely to enhance the transparency and should not be treated as endorsement of the views expressed in the report. The analyst for this report certifies that all of the views expressed in this report accurately reflect his or her personal views about the subject company or companies and its or their securities, and no part of his or her compensation was, is or will be, directly or indirectly related to specific recommendations or views expressed in this report.

About Us:

Shah Investor's Home Ltd (SIHL) is an ISO 9001:2008 Certified financial Services Company established in 1994 at Ahmadabad, Gujarat. Customer satisfaction is guaranteed through our diversified product portfolio, professional management and customer first attitude. SIHL was the first broking house in Gujarat with membership in National Securities Depository Ltd (NSDL) and was the first broking name providing services in NSE F&O in Ahmedabad. Today, SIHL ranks among the top most players in Gujarat in retail stock broking area with 45 branches, 350 franchisee across India and providing service to more than 1,25,000 clients.